AP CSA College Search Activity

Objectives

In this activity students will research and present information about a college or colleges of their choice.

Standards

IT-CSP-1.3 Exhibit critical thinking and problem solving skills to locate, analyze and apply information in career planning and employment situations.

Project Time

This project will take about 2 hours to complete.

Ethics Statement

Students will model work readiness traits required for success in the workplace including teamwork, multitasking, integrity, honesty, accountability, punctuality, time management, and respect for diversity.

Project Details

Using the supplied PDF from the CollegeBoard, use bigfuture.org to research colleges that offer degrees in a field or fields you are interested in.

Turn in a list of the colleges that you found by printing out your bigfutures.org list and submitting an image to the teacher.

You must find at least 3 colleges.

RUBRIC

50 points – 3 or more colleges researched

50 points – Supporting graphics and/or multimedia included



How to Build a College List

The next step in your academic career is deciding where to apply to and attend college. By applying to a range of colleges, you can expand your opportunities and increase your likelihood of success. We can help.

CREATE A FREE COLLEGE BOARD ACCOUNT

Visit **bigfuture.org** and sign up for an account. You can register for exams, get test scores, find colleges, and learn about financial aid and more with this account.



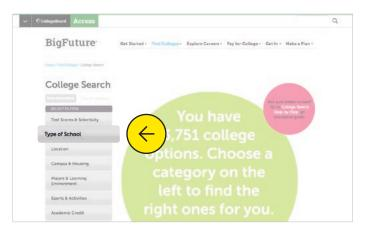
2 CLICK THE SEARCH BUTTON UNDER "FIND COLLEGES"

There's no magic formula for choosing a college. Use this tool to find the right colleges for you. Search by type, size, location, majors, cost, and more.



CHOOSE A FILTER TO GET STARTED

Start with one that's important to you—from type of school, test scores, location, majors, cost/financial aid, sports, or any other popular category.




4 SELECT YOUR PREFERENCES AND GET GUIDANCE ON EVERY STEP

Review your options and answer the questions. You'll get tips and advice as well as videos from college planning experts and college students to help you understand your choices.




5 GET INSTANT COLLEGE MATCHES

As you make your selections, the number of matches is updated. The more options you select, the more refined your list of matches, which appears behind the question window, becomes. Your preferences are summarized to the left of your list, so you always know what you're searching.



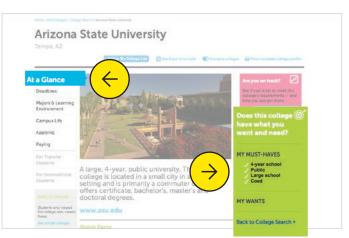
6 PRIORITIZE YOUR PREFERENCES

Start with the preferences that are important to you—from type of school, test scores, location, majors, cost/financial aid, sports, or any other popular category.



CHOOSE A COLLEGE TO EXPLORE

Click on a college to learn more about the school. On the "At a Glance" page, you'll get an overview of the school and a map showing its location. The box to the right shows you whether the college matches your college preferences. If there's a check mark, the college matches.



8 GET MORE DETAILS ABOUT THE SCHOOL

Browse the topics on the left menu—such as "Majors & Learning Environment," "Paying," or "Campus Life." Tabs within each section offer even more specific information.

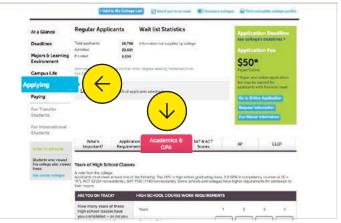
SEE IF YOU'RE ACADEMICALLY ON TRACK FOR THE COLLEGE

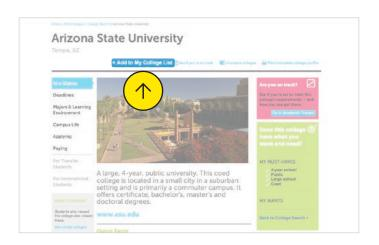
Click on the "Applying" section and the "Academics" tab. It shows the high school coursework required by this college. Enter the years of each subject you've taken, and the chart will instantly update to show if you're academically on track or need to adjust your plan. Also in the "Applying" section, you can see how your grades, class rank, and test scores stack up against those of students accepted at this school.

ADD THE COLLEGE TO YOUR FAVORITES LIST

Click the "Add to My College List" button located near the college name.







Be sure to apply to at least four colleges. Why Apply to 4 or More™?

1 It can save you money.

Every college offers different scholarships and financial aid packages that can help you pay for college. Apply to at least four colleges so that you can compare and determine which is the best option for you.

2 It increases your odds of getting in.

If you apply to only one or two colleges, you risk not getting into either school. If you apply to at least four, you have a much better chance of being admitted.


A good fit makes a difference.

Students who apply to at least four colleges increase their chances of finding a good academic, social, and financial fit. And a good fit matters because it will influence your overall college experience.

Don't forget that the **FAFSA opens Oct. 1**. You'll need to complete this form to apply for financial aid.

Visit **bigfuture.org** for more information.







AP CSA College Search Activity

Objectives

In this activity students will research and present information about a college or colleges of their choice.

Standards

IT-CSP-1.3 Exhibit critical thinking and problem solving skills to locate, analyze and apply information in career planning and employment situations.

Project Time

This project will take about 2 hours to complete.

Ethics Statement

Students will model work readiness traits required for success in the workplace including teamwork, multitasking, integrity, honesty, accountability, punctuality, time management, and respect for diversity.

Project Details

Using the supplied PDF from the CollegeBoard, use bigfuture.org to research colleges that offer degrees in a field or fields you are interested in.

Turn in a list of the colleges that you found by printing out your bigfutures.org list and submitting an image to the teacher.

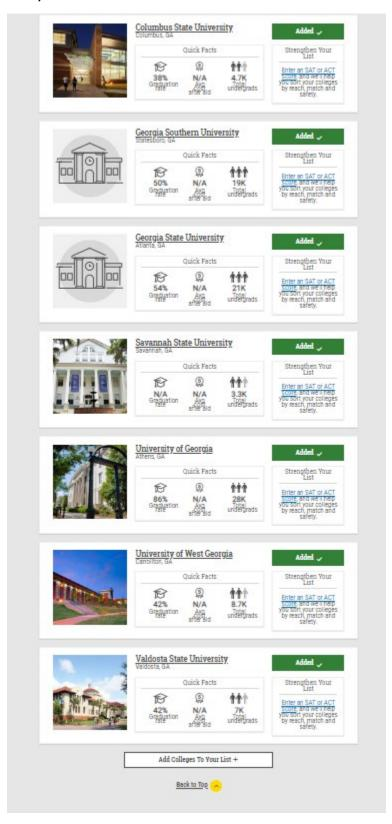
You must find at least 3 colleges.

RUBRIC

50 points – 3 or more colleges researched

50 points – Supporting graphics and/or multimedia included

Aaliyah W.



Good job. 100 points